HEALTHY & SUSTAINABLE LIFESTYLE (LEVEL 2)

Description	Learners will be introduced to recommendations on how to maintain physical and mental health, and then will be asked to implement those and monitor			
	along the way			
Leading Question	Is my family leading a healthy and sustainable lifestyle?			
Subjects	Math and Science (Health)			
Total Time Required	~7 hours over 8 days			
Supplies Required	Paper and pencil.			
Learning Outcomes	 Learners should be able to: Recognize the importance of maintaining physical and mental health. Demonstrate the ability to record and analyze data in tables and graphs. Effectively communicate their findings and discussions to their family Illustrate the skill of calculating averages from collected data. Apply the knowledge of key elements of a healthy lifestyle, including sleep, diet, exercise, and emotional well-being. Comprehend the concept of balanced and healthy meals, including food groups and proportions. Understand the importance of gratitude and emotional expression in mental health. Understanding and correctly finding out the Median, Mean, Range and Mode of a data sets 			
Previous Learning	Addition and simple division.			
Supervision	Self guided for the first three days			

Day 1

Today you will learn about how to keep a healthy body and mind!

Suggested Duration	Activity and Description
10 minutes	 Introduction: this project, we will look at how we can keep a good health for our body and mind. Body health requires eating well, exercising, and sleeping well. To take care of our mind, we need to be optimistic, grateful, and talk to people we trust to calm down if we are afraid or worried about something.

15 minutes	 Sleeping l 	nabits:			
	- How m	any hours have	you slept last nigh	nt? Is the duration v	vithin the
	recomi	mended range?			
	On a piece	of paper, draw a	weekly log as sho	own below and han	g it on the
	wall in you	r bedroom to no	te down the data	on it every day.	
	Day	time I went to bed	time I woke up	Sleep duration	
	Monday				
	Tuesday				
	Wednesday				
	Thursday				
	Friday				
	Saturday				
	Sunday				
	*Once you have questions:	the data filled f	or 1 whole week,	you will discuss the	following
	Average = Sum o	f sleep duration for 7	7 days		
	Average is a rati answer.	o that summariz	es a multiple of a	nswers in one some	ehow general
	Reflection				
	After calculating questions:	the average sle	ep duration for th	e week, reflect on t	the following
				en 9 and 11 hours)	?
	, , ,	•	pm every night?	had hafaya O waa ay	ad bays 0 11
	hours every nigh		ke sure you go to	bed before 9 pm ar	iu nave 9-11
30 minutes	Eating habits				
	<u> </u>				

My Healthy Plate

My Healthy Plate is a friendly easy-to-understand visual guide for creating balanced and healthy meals. It shows you what to eat in the right amounts for each meal, so that you can practice good eating habits.

The Healthy Plate below was created by nutrition experts at Harvard School of Public Health. The My Healthy Plate should be accompanied by water.



Source: https://www.gasolfoundation.org/en/downloadable-healthy-plate/

Reflect on the food you ate yesterday and categorize it under the four food types below: grains, vegetables (veggies), fruits and proteins.

Record your findings in the table below:

Food type	Food you ate yesterday
Grains	
Fruits	
Proteins	
Vegetables	
	-



- Compare the type of food you ate yesterday (as indicated in the table) to the proportions shown in My Healthy plate above*:
 - ¼ Grains (bread, rice, pasta, ...)
 - ¼ Protein (beans, fish, eggs, meat)
 - A little more than $\frac{1}{4}$ Vegetables
 - A little less than a ¼ fruits
 - Use healthy oils with the food



one quarter is one of 4 similar parts

- *It is worth mentioning that traditional ways of eating are also a good guide to good food and good health. The above is just a modern universal suggestion of a healthy diet. See examples of <u>Traditional Diets</u> adapted from https://oldwayspt.org/
- To discuss with the family:
 - The importance of eating balanced and healthy meals
 - How do you feel about the suggestions given in My Healthy Plate?
 - To what extent was your food intake as balanced as recommended by experts in the My Healthy Plate above.

Drinking water

The human body is about 60% water. The body constantly loses water throughout the day mostly through urine, sweat and from regular body functions like breathing. To prevent dehydration, you need to drink a lot of water even if you are not thirsty.

Health experts recommend:

- 5 glasses (1 liter) for 5 to 8 year olds
- 7 glasses (1.5 liters) for 9 to 12 year olds
- 8 to 10 glasses (2 liters) for 13+ years
- Do you usually drink as much as recommended daily?
- Draw a table like the one below to monitor your daily eating habits and fill each row on a daily basis with a Yes or No.

D -	Was my food	Did I drink enough water?
Day	intake balanced as	ı
	in the Healthy	
	Plate diagram?	




- *At the end of the week, present the compiled results to the family and discuss the below questions:
 - What was the total number of Yes, versus No answers?
 - Did you drink enough water every day?
 - What do you need to do to improve your eating and drinking water habits to make them more health nourishing?
 - Should you change the time of your meals, cooking patterns, or ingredients?

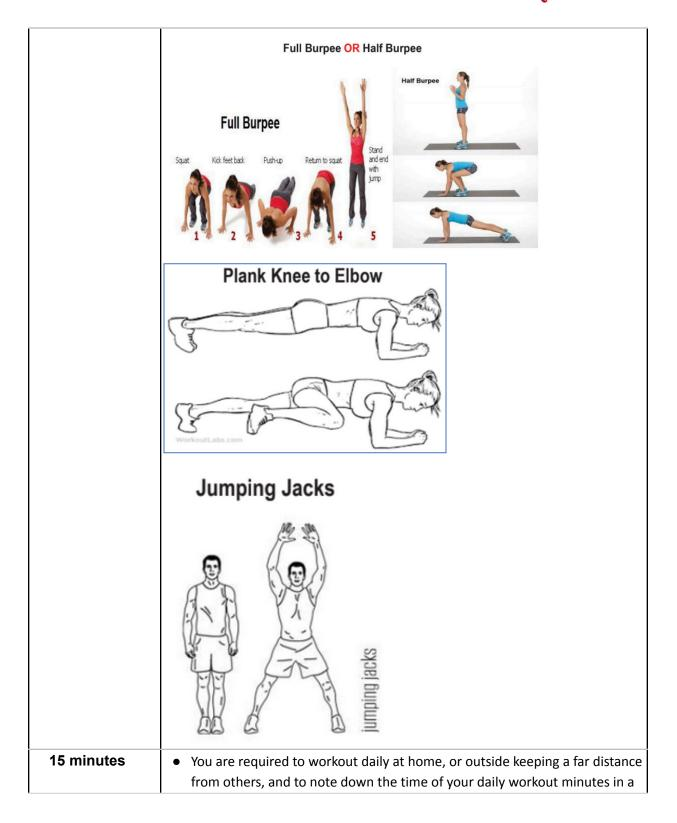
20 minutes

Physical workout

- From the World Health Organization (WHO):
 - 1. Children should accumulate at least 60 minutes of moderate- to vigorous-intensity physical activity daily.
 - 2. Amounts of physical activity greater than 60 minutes provide additional health benefits.
 - 3. Most of the daily physical activity should be aerobic. Vigorous-intensity activities should be incorporated, including those that strengthen muscle and bone, at least 3 times per week.
- Source: WHO-Global Recommendations on Physical Activity for Health
- As mentioned above, you are required to do physical activity daily, and to show your daily exercise time on a bar graph like the one below:
- Aerobic activity examples that can be done indoors.









D	NAC A COLOR	
Day	Workout minutes	
Monday	60	
Tuesday	45	
Wednesday	75	
Thursday	60	
Friday	45	
Saturday	60	
Sunday	75	
80 70 60 50 40 30 20 10 0	Daily workou	riden Saturdan Sundan

Day 2

Today you will learn about physical exercise you can do at home.

Suggested Duration	Activity and Description
15 minutes	 Let's start today with a mental health check: Recall at least 3 things that you are grateful for. Express each in one or more words. You may also draw a representation of it. Being Grateful means being highly appreciative and showing kindness.
45 minutes	Observe 3 family members and note down how many times they touch their face in 15 minutes. You must tell them and get their consent that you will be

	 observing them for an experiment that is beneficial for them. Then wait for some time before you start the 15-minute observation time to ensure that they do it naturally as usual. Observe one family member at a time. Note down the times they touch their face using a tally chart and write it in the below table. When collecting the information, for every touch of the face, a line would be drawn in the correct box. When you get to five lines, the fifth line needs to be crossed through the first four. (This makes counting the lines at the end easier!). See below how after reaching 4 counts, the fifth is concluded with a crossed line. See the examples below for a 4 followed by a 5.
	Family member No. of times they touch their face in 15 minutes
	• In the above table, you must multiply by 4 the Number you counted in 15 minutes, and the answer will be the estimate for 1 hour.
15 minutes	 Show the results to family members. Ask them if they expected this? Now knowing the estimate of how much they touch their face in an hour, what will they do the next time they go out? They must be careful not to touch their face when their hands are not washed in order to eliminate the chances of catching the Covid19 infection
All day long	 Remember to: Record data on the daily eating habits table Fill in the Sleeping log Conduct your daily workout and note down the time in the table Did you record the data from yesterday? Have you faced any difficulties doing that?

Day 3

Today you will continue your healthy and sustainable lifestyle with a mental health check.

Suggested Duration	Activity and Description
15 minutes	Mental health check
	 We must always check on and review our purpose and goal in life: What do you want to be when you grow up? How will that help other people, or our planet?
5 minutes	 Remember to: Record data on the daily eating habits table Fill in the Sleeping log Conduct your daily workout and note down the time in the table

Day 4

Today you will continue your healthy and sustainable lifestyle with a mental health check, physical exercise and monitoring your eating habits.

Suggested Duration	Activity and Description
20 minutes	Mental health check
	 Do you sometimes have strong feelings that you like to tell someone about? Feelings like fears, worries, sadness, pride? To whom do you usually express your feelings? Is there anything you want to talk about today?
60-70 minutes	Do a 1-hour workout at home
	Monitor daily eating habits and record scores in the respective table
	Write your sleeping hours in the sleeping log

DAY 5-7

Today you will continue your healthy and sustainable lifestyle with a mental health check, physical exercise and monitoring your eating habits.

Suggested	Activity and Description
Duration	



60-70 minutes • Do a 1-hour workout at home • Monitor daily eating habits and record scores in the respective table • Write your sleeping hours in the sleeping log Weekly food menu Develop a weekly food menu for the family using locally available affordable foods which can enable you and the family members to select a My Healthy plate. Day of week Fruits options Vegetables Proteins Grains options options options Monday Tuesday Wednesday Thursday Friday Saturday Sunday

Note: You can make use of Appendix 1: Building blocks of a healthy diet when developing the options for the weekly food menu.

Day 8

Today you will show your parents what you've learned in the last week.

Suggested Duration	Activity and Description
15 minutes	 Present to the family the sleeping log and the average sleeping hours that were calculated. Is the average duration within the recommended range? If not, what can be done to get your sleep within the recommended range?
15 minutes	Present to the family the Eating habits table , followed by a discussion.



	 What was the total number of Yes answers? What was the total number of No answers? How can we improve our eating and drinking water habits to make them more health nourishing? Should we change the time of our meals, cooking patterns, or ingredients?
15 minutes	 Present your workout table along with the graph showing the daily work out duration Calculate the average of your daily workout. Is the average close to 60 minutes? What can be done for you to complete 60 or more minutes of daily workout?
15 minutes	 Reflection: What did you appreciate the most about this project? Do you think you can lead a lifestyle that helps you maintain mental and physical health? What were the family members willing to change and what were they reluctant to change? How can you help or teach someone else to maintain a healthy lifestyle?

Additional enrichment activities:	 Create a journal of daily practices to be shared with friends. Lead daily workout sessions for the family Write down a suggested meal schedule for a week following the Healthy Plate model rations.
Modifications for simplification	The project can be reduced to the Healthy Eating plate, sleeping log and daily workout graph.

ASSESSMENT CRITERIA			
A majority of my students were able to:			
Collect and record data accurately in tables and graphs.			
 Calculate and understand averages from collected data 			
 Successfully created a balanced weekly food menu that aligns with the Healthy Plate model. 			
 Display a sense of ownership over their health and lifestyle choices and remained motivated throughout the project. 			
 Demonstrate a good understanding of healthy habits related to sleep, diet, exercise, gratitude, and emotional expression. 			
 Reflect on their habits, identified areas for improvement, and demonstrated a willingness to make positive lifestyle changes. 			





APPENDIX

TRADITIONAL DIETS





African Heritage Diet Pyramid



Illustration by George Middleton
© 2011 Oldways Preservation and Exchange Trust

www.oldwayspt.org






ASIAN HERITAGE DIET PYRAMID





Mediterranean Diet Pyramid



Appendix 1: Building blocks of a healthy diet

Food Type

Food type options

Vegetables: Vegetables protect us against heart disease and certain cancers

Examples of vegetables: Cucumber, broccoli, cauliflower, asparagus, green beans, pepper, eggplant, spinach, tomatoes, banana, carrots, onions, squash, cabbage etc.



Lean protein: Proteins help the body repair muscles and cartilage

Lean protein sources: Chicken or turkey without skin, fish (salmon, tilapia), lean cuts of beef or pork, beans, egg white, sea food, nuts, soy products, peanut butter etc.



Fruits: Fruits provide important vitamins and minerals including potassium, vitamins A and C and folic acid. Vitamins help the body to fight diseases by boosting its immune system

Examples of fruits include: Apples, bananas, blueberries, cherries, grapes, oranges, pears, strawberries etc.



Whole grains: Whole grains are rich in carbohydrates (energy-giving), contain fiber and key nutrients such as iron, magnesium and folic acid.

Examples of whole grains include: brown rice, barley, millet, wheat, cereal, oatmeal, whole-grain bread etc.